

Description

RKBI is an insulated centrifugal duct fan with connections for rectangular ducts. The fan have a rigid housing of galvanised steel and are compact with high capacity. With the 50 mm high quality insulation it operates quiet and the surface of the insulation is easy to clean.RKBI is available in 16 capacities. The backward curved impeller gives a better efficiency over a very big working area than the forward curved impeller. The fan is designed to cope with high pressures i.e. long ducts with a minimum of noise. The motor is speed-controllable from 0-100% and maintenance-free, why the only service required is cleaning the impeller.Motor with impeller can be swung out for inspection and cleaning (swing-out). The RKBI fan is supplied fully-wired and ready to fit in a sealed installation unit. It is moisture-proof and approved for use in warm or cold environments. All fans are fitted with a built-in thermal protector.



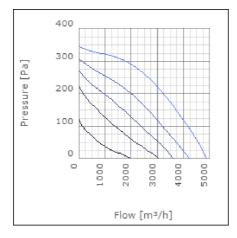
Technical data

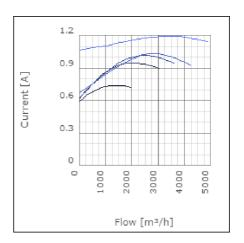
Parameter	Value	Unit
Voltage	400	V
Phase	3	~
Frequency	50	Hz
Power	0.53	kW
Current	1.2	Α
R.p.m.	15	r/s
Max. temperature of transported air	45	°C
Max. temperature of transported air when speed-controlled	45	°C
Sound pressure level at 3 m	48	dB(A)
Length	817	mm
Width	807	mm
Height	549	mm
Weight	65.5	kg
Enclosure class, motor	44	IP
Insulation class, motor	F	
Duct connection	700x400	
	mm	

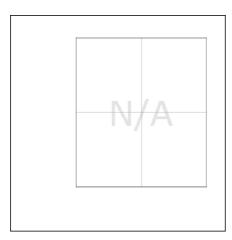
www.ostberg.com Page 1/4

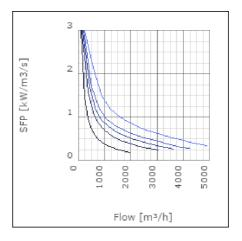


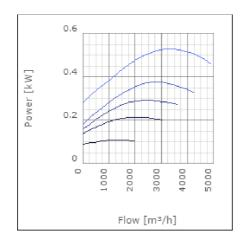
Diagrams

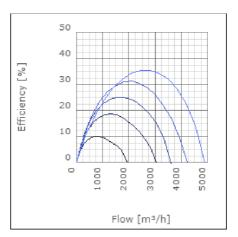








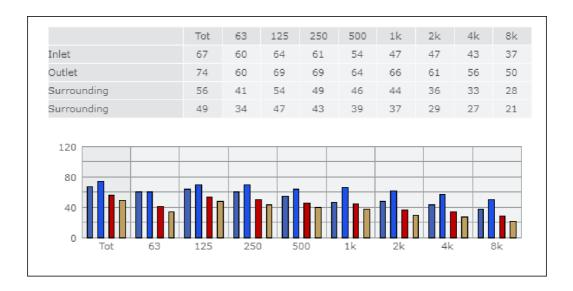




www.ostberg.com Page 2/4



Sound



Parameter

Distance: 3.000

Propagation type: Hemi-spherical

Equivalent absorption 20.00

area:

Checked point

Flow 2658.273m³/h Static pressure 250Pa

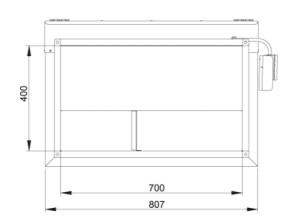
Working point

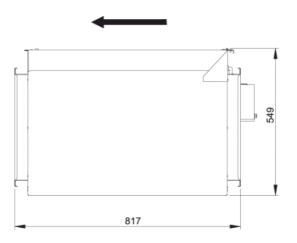
Flow 2659.302m3/h Static Pressure 250Pa Power 0.52kW Speed 0r/s Current 1.19A Voltage 400V Efficiency 35.721% **SFP** 0kW/m3/s

www.ostberg.com Page 3/4

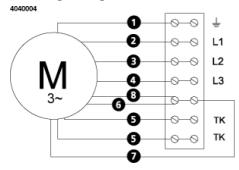


Dimensions





Wiring diagram



- M = Fan Motor
- (M1) = Fan Motor
- M2 = Fan Motor
- M3 = Rotor Motor
- 1 = Yellow/Green
- 2 = Black
- E) = Blue
- 4 = Brown
- = White (TW)
- 6 = Orange
- 7 = Grey
- 🖸= Red
- g = Green
- 10= Violet

Accessories

VRDT 2 VRTT 2

Electrical accessories

FLR 700x400 DS 700x400 LDR 700x400

www.ostberg.com Page 4/4